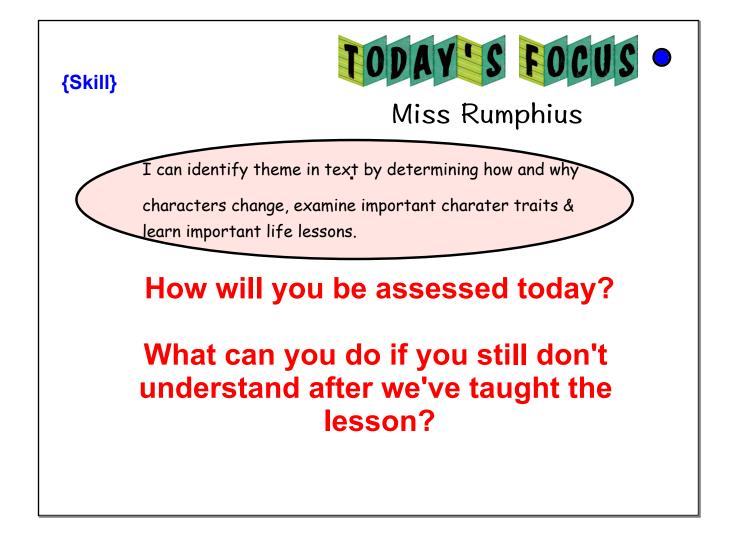
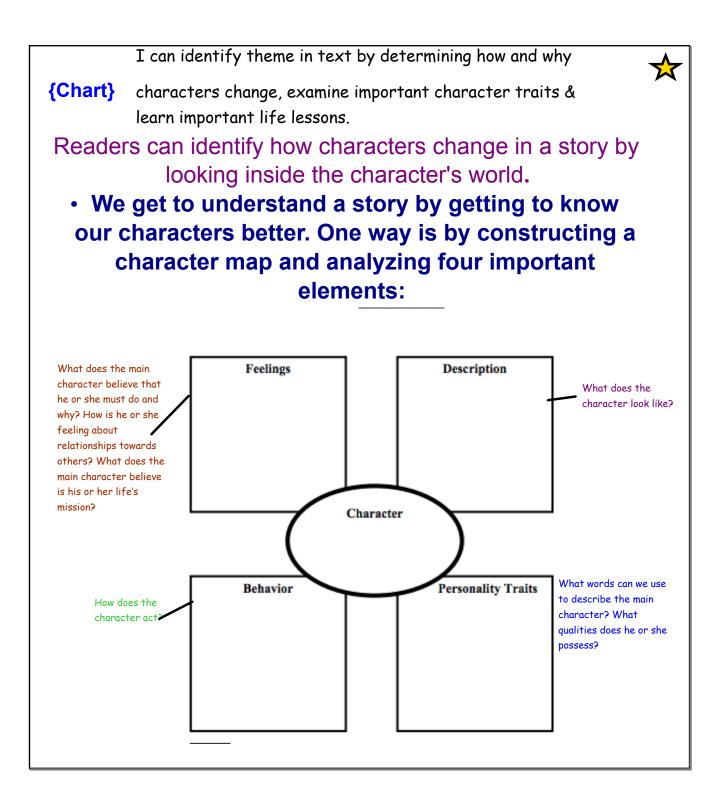


{Skill: Connection}

In reading we have been working on identifying how and why characters change in texts and their motivation. Sometimes characters change, just like we change, based on influences around us. A particular person could make us change, or where are in a particular moment, or perhaps a problem we are having could make us change.

Today I want to teach you how to figure out how character changes and description about the character by the author help us determine and come up with a theory about what the theme or life lesson the text is teaching us.

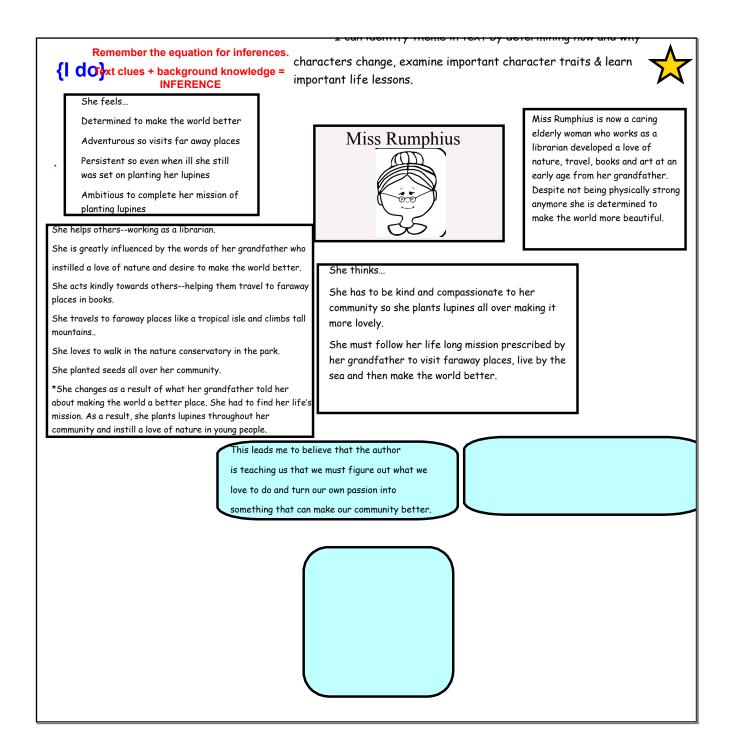






As I read, Miss Rumphius to you, think about:

- What the character is like? (through the author's description)
- What does the character feel strongly about?
- What does the character do during the story?
- How does the author change?
- What lesson does the character learn?
- How does this help us come up with an important theme-theory about the story?
- STOP AND JOT YOUR NOTICINGS!!!



{We do}

I can identify theme in text by determining how and why characters change, examining important character traits and learn important life lessons.

With a partner, turn and talk to your partner about Shirley Temple Wong or another main character you are reading about. How is she changing? What is the influence that is changing her? What life lesson is the main character learning? How does this help you come up with a theory about what the book is really about?



1. Re-read the text.

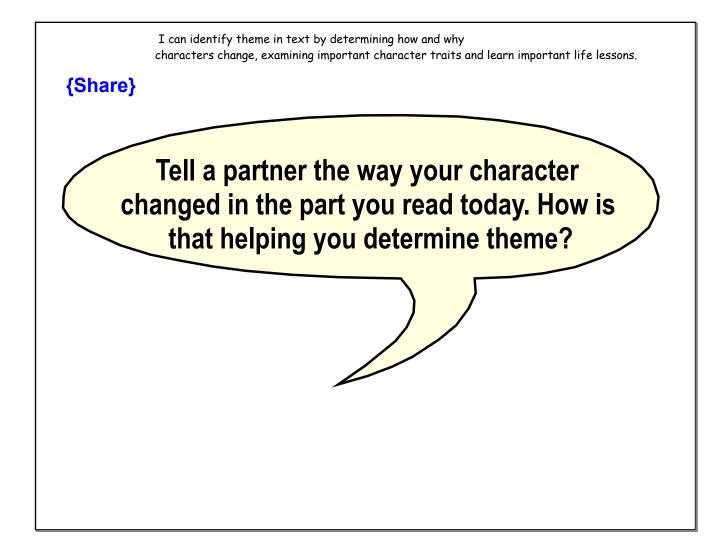
2. Think about the main characterwhat he or she is like and how they are changing.

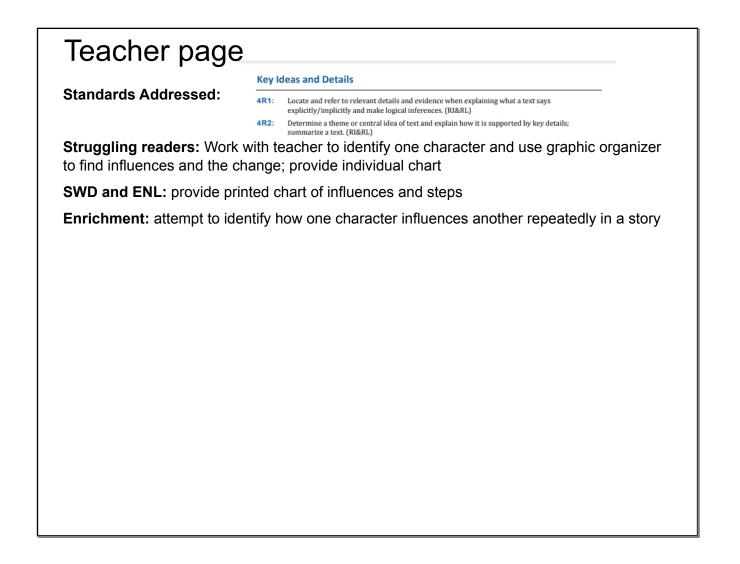
3. Analyze WHAT INFLUENCED the character to change and how that change is helping you determine the <u>theme</u> of the text.

If-Assessment	Rubric} Based on today's objective, let's create a rubric to what exactly we need to accomplish during indepe work.
4	Student carefully infers character traits. Student carefully supports inferences with evidence from the text. Student can carefully explain how and why a character changed in a textStudent comes up with an important theory about the text based on how and why the characters changed and provide relevant text based evidence to support my thinking.
3	Student mostly carefully infers character traits. Student supports inferences with evidence from the text. Student can mostly explain how and why a character changed in a textStudent came up with a theory about the text based on how and why the characters changed and provide relevant text based evidence to support my thinking.
2	Student may have had some challenges inferring character traits. Student may or may not have made inferences with evidence from the text. Student may have some challenges describing how and why a character changed in a text. Student may or may not have come up with a theory about the text based on how and why the characters changed and had difficulty providing relevant text based evidence to support his or her thinking.
1	Student may have had some challenges inferring character traits. Student may or may not have made inferences with evidence from the text. Student may have some challenges describing how and why a character changed in a text. Student may or may not have come up with a theory about the text based on how and why the characters changed and had difficulty providing relevant text based evidence to support his or her thinking.

characters change, examining important character traits and learn important life lessons. Readers, as you read you can work on your own personal goal or any			
other skill that we've previously worked on.			
 With a teacher: Use the graphic organizer to infer the reason a character changed and how that leads to determining theme. Be sure to identify the influence. Continue working on other skills for reading and understanding! 	 Independent: Stop and jot character changes and the influence as you read. Describe how this leads to determining theme. You might want to look for changes in more than one character. Continue working on other skills for reading and understanding! 		
<text><list-item></list-item></text>			

October 9, 2019





October 9, 2019

